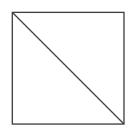
Identifying Equal Parts Fractions Worksheets

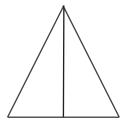
Identify if each given shape is divided into equal or unequal parts and check the correct option.





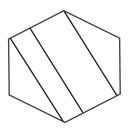
□ equal

□ Unequal



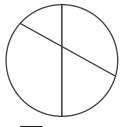
□ equal

 \square Unequal




equal

. □Unequal

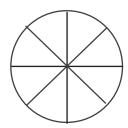


__equal

Unequal



Unequal



 \square equal

□Unequal

